



Matural Veneer Stone





### When Quality Matters, Eden Stone is the Choice

At Eden Stone, we pride ourselves on providing our customers with the best stone products available on the market.

What makes us different? It begins with the quality of our material. Our quarries produce Type III Dolomitic Limestone and Quartzitic Sandstone which are unique products in strength and durability. Our quarrying techniques, handed down through four generations, allow us to remove and process our material with less waste, yielding the highest quality Limestone and Sandstone products you will find in the Midwest. But we don't stop there! Our highly trained staff works with each piece of stone before it touches a pallet, making sure it is trimmed, sized and packaged properly so it is ready for installation as soon as you get it. This attention to detail ensures that your stone will be prepared for installation upon delivery, saving you and your mason time and money on site.

The beauty of natural stone is found in the diverse textures, rich hues and the product integrity that nature provides. This process of perfection took millions of years to complete and resulted in our company being able to offer something unique from each of our eight quarry locations in Wisconsin. Every quarry produces its' own diverse spectrum of material, sometimes revealing changes from one layer to the next.

The veneers represented in this booklet are our traditional and pure blends. We can customize any product that you like by combining materials from different quarries, adjusting percentages and sizing, adding or removing specific colors, whatever you need to achieve the custom effect you desire. Your final product is only limited by your imagination.

We make every effort to capture the beauty and natural differences of our stones' color and texture in our photography.

As with all natural materials, variations do occur and we recommend viewing an actual sample of your selected product before you place your final order.



ROYAL CHATEAU®



ROYAL CHATEAU® TUMBLED



RUSTIC ROYAL CHATEAU®



COUNTRY MANOR®



Country Manor® Dimensional



Country Manor® Tumbled



EDEN ROYAL CHATEAU



MACHINE CUT VENEER



Machine Cut Veneer Tumbled



HERITAGE ANTIQUE®



WEBSTONE



Webstone Tumbled



Machine Cut Veneer Ledgestone



WINDSOR<sup>TM</sup>



WINDSORTM TUMBLED




WINDSOR™ LEDGESTONE






















ROYAL CHATEAU®





Machine Cut Veneer



mountain crest®

MOUNTAIN CREST COUNTRY MANOR TUMBLED



ROYAL CHATEAU®



RUSTIC ROYAL CHATEAU®



OLE COBBLE CHATEAU



COUNTRY MANOR®



COUNTRY MANOR® TUMBLED



COUNTRY MANOR® DIMENSIONAL



MACHINE CUT VENEER



WEATHERED EDGE NO RED



WEATHERED EDGE WITH RED



CHILTON COUNTRY MANOR



Weathered Edge Select



HERITAGE ANTIQUE®



WEBSTONE



WEBSTONE TUMBLED




LEDGESTONE



MACHINE CUT VENEER WEATHERED EDGE WITH RED Ledgestone



RUSTIC ROYAL CHATEAU®



COUNTRY MANOR®



Machine Cut Veneer



Machine Cut Veneer Tumbled



'eathered Edge



OAKFIELD MACHINE CUT Veneer Tumbled



HERITAGE ANTIQUE®



Webstone



Champagne Blend



CHAMPAGNE COBBLE



RUSTIC ROYAL CHATEAU®




COUNTRY MANOR®



MACHINE CUT VENEER




HERITAGE ANTIQUE®





LEDGESTONE

# SPECIAL PRODUCTS



ROUNDSIDE OUT GRANITE BOULDERS



Palamino with Windsor



Artesian Blend



CONTEMPORARY BLEND





FOND DU LAC MACHINE CUT VENEER






FOREST BLEND



JERICHO™ WITH RED



Jericho™ no Red



PALOMINOTM WEBSTONE



Weathered Bago® no Red



WEATHERED BAGO® WITH RED



Wendell Blend



BUFF SPLITFACE



DOVEWHITE ROCKFACE







DOVEWHITE SPLITFACE





VALDERS DOVEWHITE ROCKFACE



Valders Dovewhite and RIVERBLUFF ROCKFACE



Machine Cut Veneer



POLAR CHUNKSTM

## VALDERS®

## COLOR SELECTION



# Why Thin Veneer?

All of our Eden and Valders full veneer products are available as thin veneer. Thin veneer is approximately ¾" to 1 ¼" thick, compared to 4" nominal bed depth for full veneer thickness. This allows thin veneer to be applied directly to a wall without the need of a structural support system or brick ledge. You can apply natural stone just about anywhere, due to the light weight of thin veneer and the ability to apply it to most substrates. The difference in weight of thin

products versus full veneer quadruples the square footage that can be shipped by the truckload. This saves on freight costs and energy consumption to deliver the product, helping to achieve eco-friendly project goals and/or Green building design considerations.

## Stone Treatments

**Tumbling** adds an antiqued or aged appearance to your veneer by softening roughed edges. Most full and thin veneer products can be tumbled.

**Rockfacing** or **Hand Dressing** the stone adds a rough texture to the edge or face of your veneer. The edge of the veneer is hand chiseled to add depth and character. We recommend rockfacing to add dimension to any of our full or thin machine cut veneer products or blends.



durable beautiful sustainable.



## Matural Stone

#### EDEN STONE COMPANY, INC.

W4520 Lime Road | Eden, WI 53019 | P: (920) 477-2521 | F: (920) 477-7000 | T: (800) 472-2521 www.edenstone.net | marketing@edenstone.net

#### **EDEN STONE COMPANY - LISBON YARD**

W249N6916 State Road 164 | Sussex, WI 53089-5529 | P: (262) 372-1029 | F: (262) 372-4734 www.edenstone.net | marketing@edenstone.net

#### VALDERS STONE & MARBLE, INC.

318 West Washington Street | Valders, WI 54245 | P: (920) 775-4151 | F: (920) 775-4087 | T: (800) 569-2156 www.valdersstone.com | marketing@valdersstone.com

#### **QUARRY LOCATIONS**

Eden · Chilton · Oakfield · Stevens Point · Valders







